



#### www.lemo.com

# SUMMARY

#### # Wires

Low voltage 8



Image is for illustrative purpose only

Series 2P

**Termination type** Female solder

IP rating 50

AWG wire size 30.00 - 22.00

Cable Ø 0.00 - 0.00 mm

**Status** active

Matching parts CAB.M08.GLA.C72G

#### **Download**

Request a quote

Catalog

# **TECHNICAL DETAILS**

#### **Mechanics**

Shell Style/Model CK\*: Fixed receptacle with two nuts (back panel mounting)

Keying 3 keys (alpha=0, gamma=60; Plug: male contacts; Receptacle: female contacts)

Housing Material PSU (Polysulfone), gray

Weight 5.80 g

#### **Performance**

Configuration 2P.M08: 8 Low V.

Insulator L: PEEK for solder contacts

Rated Current 10 Amps

### **Specifications**

Contact Type: Solder

Contact Dia.: 0.9 mm (0.035in) Bucket Dia.: 0.8 mm (0.031in)

Test voltage (kV rms) Contact-contact: 1.5

Air clearance min.: 0.75 mm Creepage distance min.: 0.75 mm

## Others

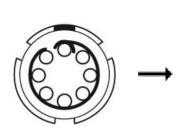
LEMO products and services are provided "as is". LEMO makes no warranties or representations with regard to LEMO product & services or use of them, express, implied or statutory, including for accuracy, completeness, or security. The user is fully responsible for his products and applications using LEMO components.

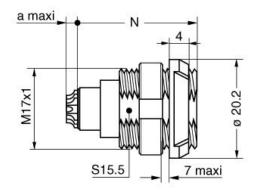
Endurance (Shell): >1000 mating cycles Temp (min / max): -50°C / +150°C

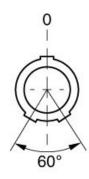
F ret (min): 150 N F ret (max): 250 N

Steam sterilization: 20 times

# **DRAWINGS**







#### **Dimensions**

	N	a
mm.	23.8	3.4-4.9
in.	0,94	0,13

# **RECOMMENDED BY LEMO**

### **Tools**

LEMO products and services are provided "as is". LEMO makes no warranties or representations with regard to LEMO product & services or use of them, express, implied or statutory, including for accuracy, completeness, or security. The user is fully responsible for his products and applications using LEMO components.